

Kentucky Hospitals' **Economic Importance** to Their Communities



Taylor Regional Hospital



Kentucky Hospitals' Economic Importance to Their Communities

Taylor Regional Hospital

In every community, the local hospital is vitally important, not only for the health care services they provide, but for their contribution to the economy. The jobs and payroll generated by Kentucky's hospitals supply tax revenue to state and local governments, and support other Kentucky businesses through the purchase of goods and services. These dollars have a "ripple effect" as they move through the larger economy, supporting other businesses and jobs in the community as well as generating tax revenue used to fund state programs.

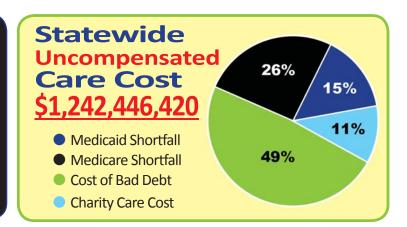


Average **\$alaries** in Kentucky

Kentucky Hospital Employee Other Private Employee The average Kentucky hospital employee paycheck is 25% higher than all other private employees in the state.

In 2016, Taylor Regional Hospital

- Cared for 2,703 inpatients
- Welcomed 348 babies into the world
- Treated 23,973 patients in its ER
- Had more than 102,722 outpatient visits



Local Spending

Funds spent by hospitals and their employees to buy goods and services flow to local businesses and then ripple throughout the economy

The hospital generates nearly **\$11.3 million** annually in purchases from local companies

The hospital's employees spend an estimated **\$13.2 million** in local purchases

TAX Revenue

Taylor Regional Hospital paid:

- \$702,000 in city and county occupational taxes
- \$1.1 million in provider taxes to help support the Medicaid program that are matched with federal funds to support \$3.6 million in state Medicaid spending

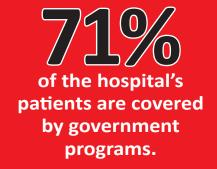
Its employees generated:

 \$2.9 million in income and sales taxes




Impact of Reductions

Since Taylor Regional Hospital is such an important part of the state and local economies, reductions in reimbursement from Medicare and Medicaid have a direct impact on the entire economy – not just the hospital.



A **10% change** in the hospital's net patient revenue due to cuts to government programs like Medicare and Medicaid, would:



Reduce hospital employee wages and salaries by approximately **\$3.5** million and result in some combination of lost jobs and reduced pay per job in the broader community

Reduce state and local government tax revenue by nearly \$573,000

Cause a ripple effect to other businesses creating a loss of **\$11.4 million** in regional sales and a reduction of nearly **\$4.5 million** in regional wages and salaries



The Economic Importance of Our Hospital

estimates of annual activity, 2016 or latest available data

Taylor Regional Hospital									
City:	Campbellsville	Medicare ID	18008	7	Congressional District:	2			
County	: Taylor				Area Development District:	Lake Cumberla	nd		
Hospital Activity					Estimated Taxes Paid				
License	d Beds:		90		Cit		¢250.025		
Admissions:		2,7	2,703		City government occupational taxes: County government occupational taxes:		\$350,835 \$350,835		
Total inpatient days:		10,8	10,819		Public school occupational taxes:	taxes.	\$330,833 \$0		
Lincom	Lincomponented Caro:		,366,386		· · · · · · · · · · · · · · · · · · ·		÷ -		
Oncom	Uncompensated Care: \$5,36		0,500		Kentucky income and sales taxes linked to				
Employ		5	25		employee wages and salaries:		\$2,947,016		
0	-		35,083,525		Kentucky hospital provider tax:		\$1,067,560		
	Hospital's Share of All Wages and		8.4%		Total state and local taxes:		\$4,716,247		
	Salaries in County:								
	Investments:	\$3,866,60							
Estimated h	Estimated hospital purchases from local companies				Estimated local spending by hospital employees				
Total Hospital Loc		\$1	1,322,765		Total Employee Local Purchases		\$13,150,041		
Sum of commodit	ies not shown	\$	2,372,100		Sum of commodities not shown		\$3,334,768		
Employment serv		\$	1,845,806		Imputed rental services of owner-oo	ccupied dwellings	\$2,671,476		
Wholesale trade distribution services			\$810,220		Private hospital services		\$1,113,121		
Real estate buying and selling, leasing, managing, and r			\$769,911		Limited-service restaurant services		\$678,562		
Other ambulatory health care services			\$670,662		Child day care services		\$539,973		
Electric power transmission and distribution		l	\$624,408		Retail services - General merchandis	se stores	\$447,799		
Insurance			\$500,801		Offices of physicians		\$438,250		
Other financial investment services			\$465,487		Wholesale trade distribution service	25	\$396,917		
Office administrative services			\$461,301		Wireless telecommunications (exce	pt satellite)	\$394,466		
-	Legal services		\$460,818		Junior colleges, colleges, universities	s, and professiona	l \$369,487		
Commercial and industrial machinery and equipment r		quipment r	\$343,960		Real estate buying and selling, leasir	ng, managing, and			
Management con	-		\$268,625		Monetary authorities and depositor				
Wireless telecommunications (except satellite)		te)	\$238,145		Electric power transmission and dist	tribution	\$306,997		
Limited-service restaurant services			\$220,578		Retail services - Food and beverage		\$300,886		
Automotive repair and maintenance, except car washe		car wasne	\$208,367		Automotive repair and maintenance				
Full-service restaurant services			\$207,463		Wired telecommunications		\$223,309		
Wired telecommunications		and navrall	\$189,401		Used and secondhand goods		\$223,309 \$218,606		
Accounting, tax preparation, bookkeeping, and payroll		inu payroll	\$173,404		Outpatient care centers				
Veterinary services			\$165,694			d gardon oquinma	\$215,661		
			\$165,002		Retail services - Building material an		. ,		
Personal and nous	seriola goods repair and m	antenance	\$160,611		Retail services - Motor vehicle and p	Jarts dealers	\$198,483		
					Retail services - Nonstore retailers		\$182,330		

Taylor Regional Hospital

Estimated regional economic impact of a 10% change in hospital's net patient revenue

Change in hospital wages and salaries	\$3,508,353	Change in regionwide wages and salaries	\$4,472,876
Change in regionwide sales of businesses	\$11,408,916	Change in state and local tax revenues	\$573,481

Prepared by Kentucky Hospital Association using a model developed by Paul Coomes, Ph.D, Professor of Economics and Barry Kornstein, Senior Research Analyst, University of Louisville About the Data: Hospital data in this report are derived from Medicare Cost Reports, State Utilization

Kentucky Hospital Association

Reports, and Disproportionate Share Reports. All other data are derived from IMPLAN or the hospital.

2501 Nelson Miller Pkwy, Louisville, KY 40223 Phone: 502-426-6220 * Website: http://www.kyha.com



2501 Nelson Miller Parkway, P.O. Box 436629, Louisville, Kentucky 40253-6629 502-426-6220 • Fax 502-426-6226 • www.kyha.com

The data in this report was prepared by the Kentucky Hospital Association using a model designed by Economic Development Data Research Consultant Barry Kornstein, Senior Research Analyst.

About the data: Hospital data in this report are derived from currently available data from Medicare Cost Reports, State Utilization Reports, Disproportionate Share Reports, the AHA Annual Survey, the Bureau of Economic Analysis and data provided by the hospital. All other data are derived from IMPLAN.